SPXFLOW

DELTA MS4/MSP4

ASEPTIC SINGLE SEAT VALVE

DESCRIPTION



The DELTA MS4 and MSP4 aseptic single seat valve series from APV are designed for applications in the food, beverage, dairy, pharmaceutical and chemical industries.

The housing is made of high resistant stainless steel AISI 316L with a product wetted surface finish of Ra 0.8 μm. All other non-product wetted stainless steel parts are made of stainless steel AISI 304.

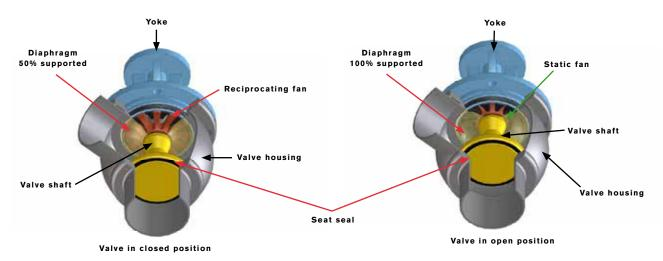
The MSP4 valve has been developed especially for applications where elastomers are not acceptable in product wetted areas.

The DELTA MS4 and MSP4 valves are available in shut-off and change over design. It is also available as a tank outlet valve.

OPERATING PRINCIPLE

The single layer diaphragm of the DELTA MS4 is made of TFM. The diaphragm, shaft and cone of the DELTA MSP4 is built from one TFM piece. The opening and closing of the valve is performed either by a pneumatic actuator or manually by means of a crank.

During opening and closing, the diaphragm is continuously supported by a unique fan support system, which relieves process pressure on the diaphragm, thus protecting it against overstress and/or pressure spikes. This system significantly increases diaphragm reliability and lifetime.



FAN SUPPORT SYSTEM



APPROVALS

The following approvals are available. Diaphragm shaft MSP4 & diaphragm: USP Class VI Valve: 3A

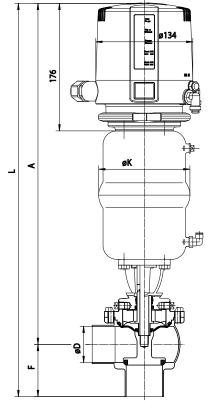
PRODUCT SPECIFICATION

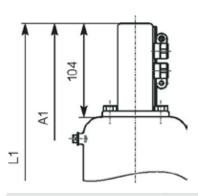
OPTIONS

The DELTA MS4 and MSP4 are available with a proximity switch holder (standard) or a control unit (option) to control open/ closed valve position.

DN25, DN40, DN50, DN65, DN80, DN100 1", 1.5", 2", 2.5", 3", 4"
MS4: MS41 (L), MS42 (T), MSE41 (KLL), MSE42 (KTL), MSE43 (KLT), MSE44 (KTT), MSES45 (LLS), MST41 (L), MST42 (T)
MSP4: MSP41 (L), MSP42 (T), MSPE41 (KLL), MSPE42 (KTL), MSPE43 (KLT), MSPE 44 (KTT), MSPT 41 (L), MSPT42 (T)
Max. 145 psi (10 bar)
275°F (135°C)
302°F (150°C) EPDM and 284°F (140°C) HNBR (approx. 20 min.)
Min. 87 psi (6 bar), max. 116 psi (8 bar)
AISI 316 L (1.4404) AISI 304 (1.4304)
Seat seal: EPDM, HNBR, FPM, and VMQ Diaphragm + Diaphragm shaft MSP: TFM

PRODUCT DIMENSIONS





DN	ØD	A	A1	F	ØK	L	L1	WEIGHT IN KILO
25	26	419	347	50	86	469	397	4.2
40	38	466.5	394.5	67	126	533.5	461.5	7.1
50	50	472.5	400.5	72	126	544.5	472.5	7.1
65	66	529	457	85	189	614	542	7.9
80	81	538	466	98	189	636	564	14.2
100	100	555	483	111	189	666	594	15.2
INCH								WEIGHT IN LBS.
INCH 1"	22.2	477	345	50	86	467	395	WEIGHT IN LBS. 9
	22.2 34.9							
1 "		477	345	50	86	467	395	9
1" 1.5"	34.9	477 465	345 393	50 67	86 126	467 532	395 460	9 16
1" 1.5" 2"	34.9 47.6	477 465 471	345 393 399	50 67 72	86 126 126	467 532 543	395 460 471	9 16 16

Based in Charlotte, North Carolina, SPX FLOW, Inc. (NYSE: FLOW) is a multi-industry manufacturing leader. For more information, please visit www.spxflow.com



SPX FLOW 611 Sugar Creek Road Delavan, WI 53115 P: (262) 728-1900 or (800) 252-5200 E: answers.us@spxflow.com

SPX FLOW, Inc. reserves the right to incorporate our latest design and material changes without notice or obligation.

Design features, materials of construction and dimensional data, as described in this bulletin, are provided for your information only and should not be relied upon unless confirmed in writing. Please contact your local sales representative for product availability in your region. For more information visit www.spxflow.com.

The green ">" and " \times " are trademarks of SPX FLOW, Inc.

ISSUED 11/2018 8022-01-08-2008-US COPYRIGHT © 2018 SPX FLOW, Inc.