## S05 METALLIC PUMP **TECHNICAL DATA SHEET**



#### STANDARD DUTY BALL VALVE PUMPS

Offering the widest range of performance and application capabilities

### PERFORMANCE

#### **SUCTION / DISCHARGE PORT SIZE**

- 1/2" NPT (Internal) or 1/2" BSP (Tapered)
- 1/2" Raised Face #150 ANSI Flanges -Stainless Steel ONLY

#### **CAPACITY**

• 0 to 15 gallons per minute (0 to 56 LPM)

#### **AIR DISTRIBUTION VALVE**

· No-lube, no-stall design

#### **SOLIDS-HANDLING**

Up to .125 in. (3mm)

#### **HEADS UP TO**

· 125 psi or 289 ft. of water (8.6 bar or 86 meters)

#### **MAXIMUM OPERATING PRESSURE**

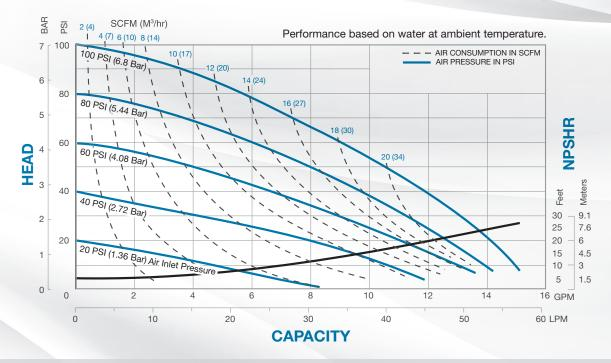
- 125 psi (8.6 bar) metallic center
- 100 psi (7 bar) non-metallic center

#### **DISPLACEMENT/STROKE**

.026 Gallon / .098 liter

#### **WEIGHTS**

- Aluminum 15 lbs. (7kg)
- Stainless Steel 21 lbs. (10kg)





#### **5 YEAR LIMITED PRODUCT WARRANTY**

5 Year Guarantee for defects in material or workmanship. See sandpiperpump.com/content/warranty-certifications for complete warranty, including terms and conditions, limitations and exclusions.



#### **USE ONLY GENUINE SANDPIPER PARTS**

All certification, standards, guarantees & warranties originally supplied with this pump will be invalidated by the use of service parts not identified as "Genuine SANDPIPER Parts.









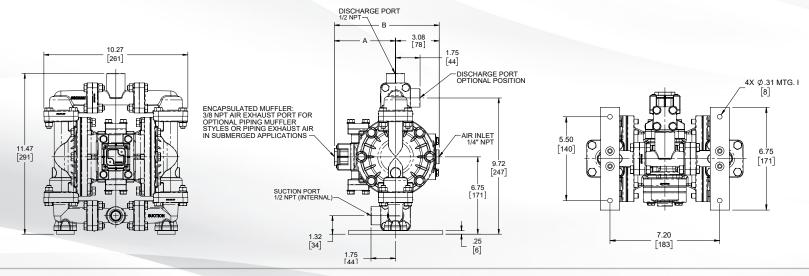




## S05 Metallic - Aluminum Model NPT/BSP

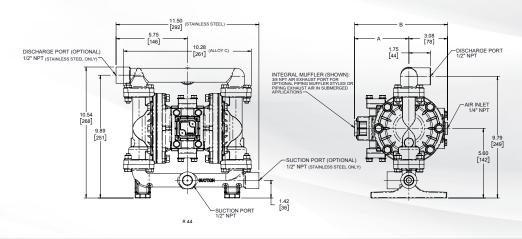
Dimensions in inches (mm dimensions in brackets). Dimensional Tolerance:±1/8" (± 3mm)

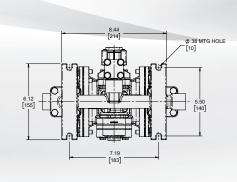
The dimensions on this drawing are for reference only. A certified drawing can be requested if physical dimensions are needed.



### S05 Metallic - Stainless Steel NPT/BSP

Dimensions in inches (mm dimensions in brackets). Dimensional Tolerance:±1/8" (± 3mm)
The dimensions on this drawing are for reference only. A certified drawing can be requested if physical dimensions are needed.

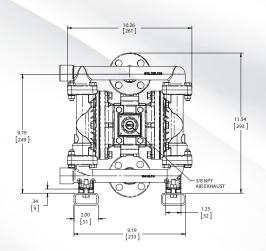


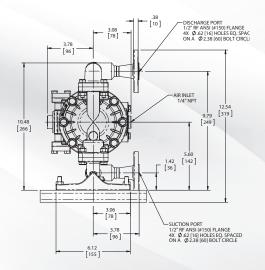


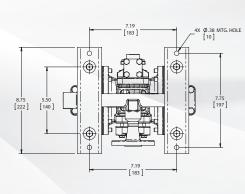
## S05 Metallic - Stainless Steel ANSI Flange

Dimensions in inches (mm dimensions in brackets). Dimensional Tolerance:±1/8" (± 3mm)

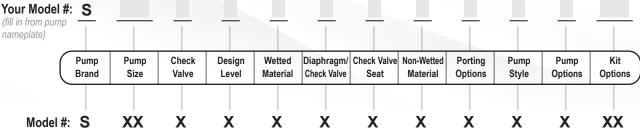
The dimensions on this drawing are for reference only. A certified drawing can be requested if physical dimensions are needed.











#### **PUMP BRAND**

S SANDPIPER®

#### **PUMP SIZE**

05 1/2"

#### **CHECK VALVE TYPE**

B Solid Ball

#### **DESIGN LEVEL**

1 Design Level

#### **WETTED MATERIAL**

- A Aluminum
- S Stainless Steel
- H Alloy C
- X Unpainted Aluminum

## DIAPHRAGM/CHECK VALVE MATERIALS

- B Nitrile/Nitrile
- C FKM/PTFE
- Neoprene/Neoprene
- E EPDM/EPDM
- **U** Polyurethane
- 1 Santoprene®/Santoprene®
- 2 PTFE-Santoprene®/PTFE

## **MATERIALS**

Z One Piece PTFE-Nitrile/PTFE

#### **CHECK VALVE SEAT**

- A Aluminum
- C Cast Iron
- H Alloy C
- S Stainless Steel
- T PTFE
- W UHMW Polyethylene

#### **NON-WETTED MATERIAL OPTIONS**

- **A** Aluminum
- Y Aluminum With Stainless Steel hardware
  Non-Wetted Material Options
- C Conductive Polypropylene With Stainless Steel hardware Polypropylene With Stainless Steel hardware

#### **PORTING OPTIONS**

- N NPT Threads
- B BSP (Tapered) Threads
- 1 Dual Porting (NPT)
- Top Dual Porting (NPT)Bottom Dual Porting NPT
- 4 Dual Porting BSP (Tapered)

- 5 Top Dual Porting BSP (Tapered)
- 6 Bottom Dual Porting BSP (Tapered)
- R 1/2" Raised Face #150 ANSI Flange with
  - Threaded Pipe Connection
- W 1/2" Welded Raised Face #150 ANSI Flanged Manifolds\*

#### **PUMP STYLE**

S Standard

#### **PUMP OPTIONS**

- 0 Integral Muffler
- 6 Metal Muffler

#### **KIT OPTIONS**

- 00. None
- P0. 10.30VDC Pulse Output Kit
- P1. Intrinsically-Safe 5.30VDC, 110/120VAC 220/240 VAC Pulse Output Kit
- **P2.** 110/120 or 220/240VAC Pulse Output Kit
- E0. Solenoid Kit with 24VDC Coil

#### **KIT OPTIONS (CONT.)**

- E1. Solenoid Kit with 24VDC Explosion-Proof Coil
- **E2.** Solenoid Kit with 24VAC/12VDC Coil
- E3. Solenoid Kit with 12VDC Explosion-Proof Coil
- E4. Solenoid Kit with 110VAC Coil
- E5. Solenoid Kit with 110VAC Explosion-Proof Coil
- E6. Solenoid Kit with 220VAC Coil
- E7. Solenoid Kit with 220VAC Explosion-Proof Coil
- E8. Solenoid Kit with 110VAC, 50
  Hz Explosion-Proof Coil
- E9. Solenoid Kit with 230VAC, 50
  Hz Explosion-Proof Coil
- SP. Stroke Indicator Pins
- A1. Solenoid Kit with 12 VDC
  ATEX Compliant Coil
- A2. Solenoid Kit with 24 VDC ATEX Compliant Coil
- A3. Solenoid Kit with 110/120 VAC 50/60 Hz ATEX Compliant Coil
- **A4.** Solenoid Kit with 220/240 VAC 50/60 Hz ATEX Compliant Coil

Material Profile:		rating ratures:
CAUTION! Operating temperature limitations are as follows:	Max.	Min.
CONDUCTIVE ACETAL: Tough, impact resistant, ductile. Good abrasion resistance and low friction surface. Generally inert, with good chemical resistance except for strong acids and oxidizing agents.	190°F 88°C	-20°F -29°C
<b>EPDM:</b> Shows very good water and chemical resistance. Has poor resistance to oils and solvents, but is fair in ketones and alcohols.	280°F 138°C	-40°F -40°C
FKM (FLUOROCARBON): Shows good resistance to a wide range of oils and solvents; especially all aliphatic, aromatic and halogenated hydrocarbons, acids, animal and vegetable oils. Hot water or hot aqueous solutions (over 70°F(21°C)) will attack FKM.	350°F 177°C	-40°F -40°C
HYTREL®: Good on acids, bases, amines and glycols at room temperatures only.	220°F 104°C	-20°F -29°C
<b>NEOPRENE</b> : All purpose. Resistance to vegetable oils. Generally not affected by moderate chemicals, fats, greases and many oils and solvents. Generally attacked by strong oxidizing acids, ketones, esters and nitro hydrocarbons and chlorinated aromatic hydrocarbons.	200°F 93°C	-10°F -23°C
<b>NITRILE:</b> General purpose, oil-resistant. Shows good solvent, oil, water and hydraulic fluid resistance. Should not be used with highly polar solvents like acetone and MEK, ozone, chlorinated hydrocarbons and nitro hydrocarbons.	190°F 88°C	-10°F -23°C
NYLON: 6/6 High strength and toughness over a wide temperature range. Moderate to good resistance to fuels, oils and chemicals.	180°F 82°C	32°F 0°C

POLYPROPYLENE: A thermoplastic polymer. Moderate tensile and flex strength. Resists stong acids and alkali. Attacked by chlorine, fuming nitric acid and other strong oxidizing agents.	180°F 82°C	32°F 0°C
<b>PVDF:</b> (Polyvinylidene Fluoride) A durable fluoroplastic with excellent chemical resistance. Excellent for UV applications. High tensile strength and impact resistance.	250°F 121°C	0°F -18°C
SANTOPRENE®: Injection molded thermoplastic elastomer with no fabric layer. Long mechanical flex life. Excellent abrasion resistance.	275°F 135°C	-40°F -40°C
<b>UHMW PE:</b> A thermoplastic that is highly resistant to a broad range of chemicals. Exhibits outstanding abrasion and impact resistance, along with environmental stress-cracking resistance.	180°F 82°C	-35°F -37°C
URETHANE: Shows good resistance to abrasives. Has poor resistance to most solvents and oils.	150°F 66°C	32°F 0°C
VIRGIN PTFE: (PFA/TFE) Chemically inert, virtually impervious. Very few chemicals are known to chemically react with PTFE; molten alkali metals, turbulent liquid or gaseous fluorine and a few fluoro-chemicals such as chlorine trifluoride or oxygen difluoride which readily liberate free fluorine at elevated temperatures.	220°F 104°C	-35°F -37°C

Maximum and Minimum Temperatures are the limits for which these materials can be operated. Temperatures coupled with pressure affect the longevity of diaphragm pump components. Maximum life should not be expected at the extreme limits of the temperature ranges.

### **Metals:**

ALLOY C: Equal to ASTM494 CW-12M-1 specification for nickel and nickel alloy.

**STAINLESS STEEL:** Equal to or exceeding ASTM specification A743 CF-8M for corrosion resistant iron chromium, iron chromium nickel and nickel based alloy castings for general applications. Commonly referred to as 316 Stainless Steel in the pump industry.

For specific applications, always consult the Chemical Resistance Chart



NOTE: See service manual for ATEX details.



## S1F METALLIC PUMP TECHNICAL DATA SHEET

### **SERIES**

#### STANDARD DUTY BALL VALVE PUMPS

Offering the widest range of performance and application capabilities

### PERFORMANCE

#### **SUCTION / DISCHARGE PORT SIZE**

- 1" NPT (internal)
- 1" BSP Tapered (internal)
- 1" ANSI 150# Raised Face Flanges

#### **CAPACITY**

• 0 to 45 gallons per minute (0 to 170 LPM)

#### **AIR DISTRIBUTION VALVE**

· No-lube, no-stall design

#### **SOLIDS-HANDLING**

• Up to .25 in. (6mm)

#### **HEADS UP TO**

 125 psi or 289 ft. of water (8.6 Kg/cm2 or 86 meters)

#### **MAXIMUM OPERATING PRESSURE**

• 125 psi (8.6 bar)

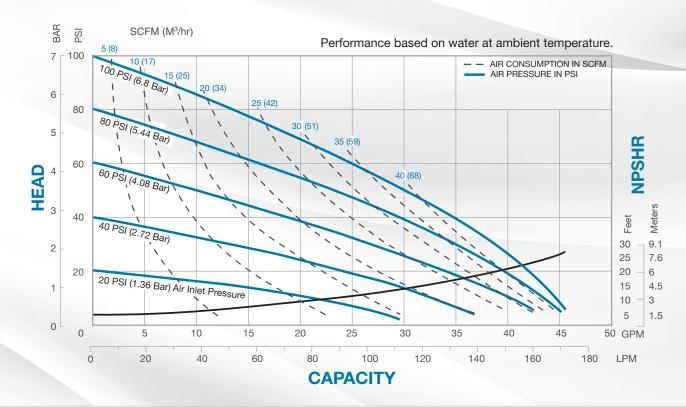
#### **DISPLACEMENT/STROKE**

.11 Gallon / .42 liter

#### **WEIGHTS**

- Aluminum 28 lbs. (13kg)
- Cast Iron 46 lbs. (21kg)
- Stainless Steel 43 lbs. (20kg)







#### **5 YEAR LIMITED PRODUCT WARRANTY**

5 Year Guarantee for defects in material or workmanship. See sandpiperpump.com/content/warranty-certifications for complete warranty, including terms and conditions, limitations and exclusions.



#### **USE ONLY GENUINE SANDPIPER PARTS**

All certification, standards, guarantees & warranties originally supplied with this pump will be invalidated by the use of service parts not identified as "Genuine SANDPIPER Parts."









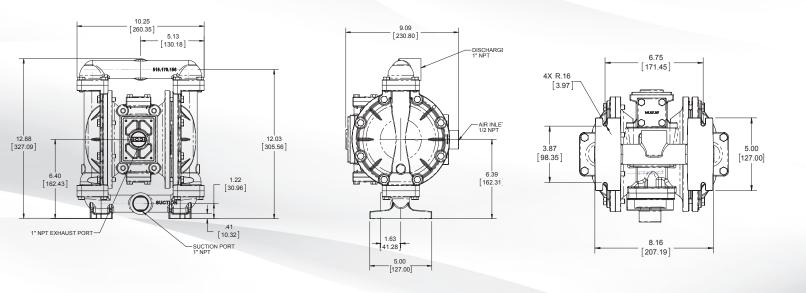




## S1F Metallic - NPT

Dimensions in inches (mm dimensions in brackets). Dimensional Tolerance:±1/8" (± 3mm)

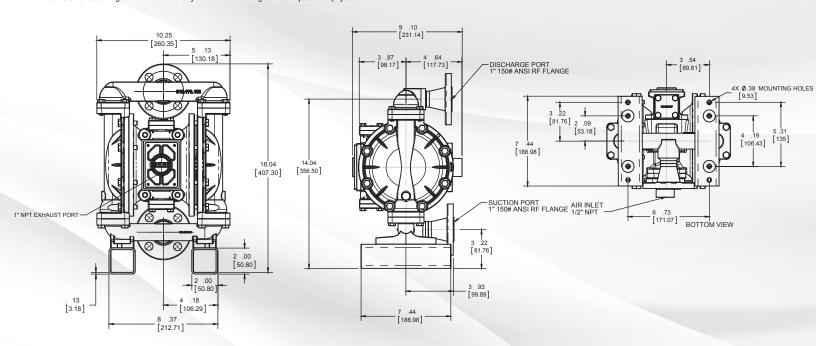
The dimensions on this drawing are for reference only. A certified drawing can be requested if physical dimensions are needed.



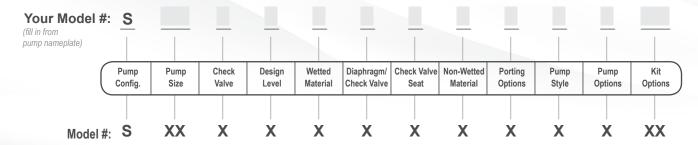
## S1F Metallic - ANSI Flange

Dimensions in inches (mm dimensions in brackets). Dimensional Tolerance:±1/8" (± 3mm)

The dimensions on this drawing are for reference only. A certified drawing can be requested if physical dimensions are needed.







PUMP BRAND S SANDPIPER®

**PUMP SIZE** 

**CHECK VALVE TYPE** 

DESIGN LEVEL 1 Design Level

WETTED MATERIAL

Aluminum

Stainless Steel Alloy C

Unpainted Aluminum

**DIAPHRAGM/CHECK VALVE MATERIALS** 

Santoprene/Santoprene PTFE-Santoprene/PTFE Nitrile/Nitrile

В

FKM/PTFE EPDM/Santoprene

PTFE-Neoprene/PTFE
Hytrel/Hytrel
Neoprene/Neoprene
One-Piece Bonded/PTFE

**CHECK VALVE SEAT** 

Aluminum Carbon Steel Stainless Steel PTFE

W UHMW

**NON-WETTED MATERIAL OPTIONS** 

Painted Aluminum

Cast Iron
Painted Aluminum with

Stainless Steel Hardware Cast Iron with Stainless Steel Hardware

**PORTING OPTIONS** 

B R

NING OPTIONS
NPT Threads
BSP (Tapered) Threads
Raised Face 150#
Threaded ANSI Flange
Welded Raised Face #150 ANSI Flanged Mani-W folds

**PUMP STYLE** 

S Standard

**PUMP OPTIONS** 

None Metal Muffler 0

**KIT OPTIONS** 

00. None

10.30VDC Pulse Output Kit Intrinsically-Safe 5.30VDC, 110/120VAC 220/240 VAC Pulse Output Kit 110/120 or 220/240VAC

P2. 110/120 or 220/240VAC
Pulse Output Kit
E0. Solenoid Kit with 24VDC Coil
E1. Solenoid Kit with 24VDC
Explosion-Proof Coil
E2. Solenoid Kit with 24VAC/12VDC Coil
E3. Solenoid Kit with 12VDC
Explosion-Proof Coil
E4. Solenoid Kit with 110VAC Coil
E5. Solenoid Kit with 110VAC
Explosion-Proof Coil
E6. Solenoid Kit with 220VAC Coil
E7. Solenoid Kit with 220VAC
Explosion-Proof Coil
E8. Solenoid Kit with 210VAC, 50 Hz
Explosion-Proof Coil
E9. Solenoid Kit with 230VAC, 50 Hz

E9. Solenoid Kit with 230VAC, 50 Hz Explosion-Proof Coil SP. Stroke Indicate: 5

Explosion-Proof Coil
SP. Stroke Indicator Pins
A1. Solenoid Kit with 12 VDC
ATEX Compliant Coil
A2. Solenoid Kit with 24 VDC
ATEX Compliant Coil
A3. Solenoid Kit with 110/120 VAC
50/60 Hz ATEX Compliant Coil
A4. Solenoid Kit with 220/240 VAC
50/60 Hz ATEX Compliant Coil

## **MATERIALS**

Material Profile:		rating ratures:
CAUTION! Operating temperature limitations are as follows:	Max.	Min.
<b>CONDUCTIVE ACETAL:</b> Tough, impact resistant, ductile. Good abrasion resistance and low friction surface. Generally inert, with good chemical resistance except for strong acids and oxidizing agents.	190°F 88°C	-20°F -29°C
<b>EPDM:</b> Shows very good water and chemical resistance. Has poor resistance to oils and solvents, but is fair in ketones and alcohols.	280°F 138°C	-40°F -40°C
FKM (FLUOROCARBON): Shows good resistance to a wide range of oils and solvents; especially all aliphatic, aromatic and halogenated hydrocarbons, acids, animal and vegetable oils. Hot water or hot aqueous solutions (over 70°F(21°C)) will attack FKM.	350°F 177°C	-40°F -40°C
HYTREL®: Good on acids, bases, amines and glycols at room temperatures only.	220°F 104°C	-20°F -29°C
<b>NEOPRENE:</b> All purpose. Resistance to vegetable oils. Generally not affected by moderate chemicals, fats, greases and many oils and solvents. Generally attacked by strong oxidizing acids, ketones, esters and nitro hydrocarbons and chlorinated aromatic hydrocarbons.	200°F 93°C	-10°F -23°C
<b>NITRILE:</b> General purpose, oil-resistant. Shows good solvent, oil, water and hydraulic fluid resistance. Should not be used with highly polar solvents like acetone and MEK, ozone, chlorinated hydrocarbons and nitro hydrocarbons.	190°F 88°C	-10°F -23°C
NYLON: 6/6 High strength and toughness over a wide temperature range. Moderate to good resistance to fuels, oils and chemicals.	180°F 82°C	32°F 0°C


<b>POLYPROPYLENE:</b> A thermoplastic polymer. Moderate tensile and flex strength. Resists stong acids and alkali. Attacked by chlorine, fuming nitric acid and other strong oxidizing agents.	180°F 82°C	32°F 0°C
<b>PVDF:</b> (Polyvinylidene Fluoride) A durable fluoroplastic with excellent chemical resistance. Excellent for UV applications. High tensile strength and impact resistance.	250°F 121°C	0°F -18°C
<b>SANTOPRENE®:</b> Injection molded thermoplastic elastomer with no fabric layer. Long mechanical flex life. Excellent abrasion resistance.	275°F 135°C	-40°F -40°C
<b>UHMW PE:</b> A thermoplastic that is highly resistant to a broad range of chemicals. Exhibits outstanding abrasion and impact resistance, along with environmental stress-cracking resistance.	180°F 82°C	-35°F -37°C
URETHANE: Shows good resistance to abrasives. Has poor resistance to most solvents and oils.	150°F 66°C	32°F 0°C
VIRGIN PTFE: (PFA/TFE) Chemically inert, virtually impervious. Very few chemicals are known to chemically react with PTFE; molten alkali metals, turbulent liquid or gaseous fluorine and a few fluoro-chemicals such as chlorine trifluoride or oxygen difluoride which readily liberate free fluorine at elevated temperatures.	220°F 104°C	-35°F -37°C

Maximum and Minimum Temperatures are the limits for which these materials can be operated. Temperatures coupled with pressure affect the longevity of diaphragm pump components. Maximum life should not be expected at the extreme limits of the temperature ranges

#### **Metals:**

ALLOY C: Equal to ASTM494 CW-12M-1 specification for nickel and nickel alloy.

STAINLESS STEEL: Equal to or exceeding ASTM specification A743 CF-8M for corrosion resistant iron chromium, iron chromium nickel and nickel based alloy castings for general applications. Commonly referred to as 316 Stainless Steel in the pump industry.







## S15 METALLIC PUMP TECHNICAL DATA SHEET

### **SERIES**

#### STANDARD DUTY BALL VALVE PUMPS

Offering the widest range of performance and application capabilities

### PERFORMANCE

#### **SUCTION / DISCHARGE PORT SIZE**

- 1½" NPT (internal)
- 1½" BSP Tapered (internal)
- 1½" ANSI 150# Raised Face Flanges

#### **CAPACITY**

• 0 to 106 gallons per minute (0 to 401 LPM)

#### AIR DISTRIBUTION VALVE

· No-lube, no-stall design

#### **SOLIDS-HANDLING**

• Up to .25 in. (6mm)

#### **HEADS UP TO**

 125 psi or 289 ft. of water (8.6 Kg/cm2 or 86 meters))

#### **MAXIMUM OPERATING PRESSURE**

125 psi (8.6 bar)

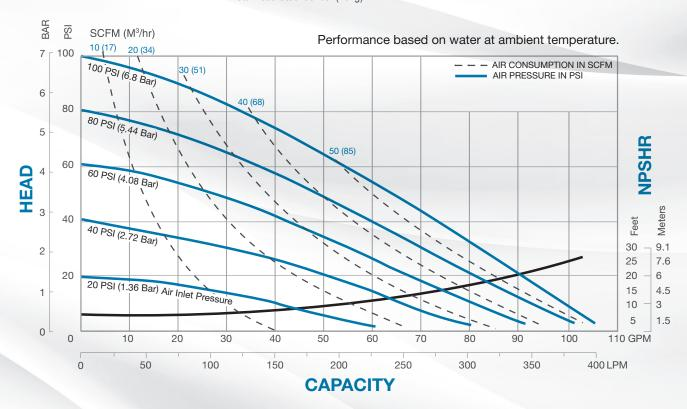
#### **DISPLACEMENT/STROKE**

.41 Gallon / 1.55 liter

#### **WEIGHTS**

- Aluminum 53 lbs. (24kg)
- · Cast Iron 93 lbs. (42kg)
- Stainless Steel 95 lbs. (43kg)







#### **5 YEAR LIMITED PRODUCT WARRANTY**

5 Year Guarantee for defects in material or workmanship. See sandpiperpump.com/content/warranty-certifications for complete warranty, including terms and conditions, limitations and exclusions.



#### **USE ONLY GENUINE SANDPIPER PARTS**

All certification, standards, guarantees & warranties originally supplied with this pump will be invalidated by the use of service parts not identified as "Genuine SANDPIPER Parts."







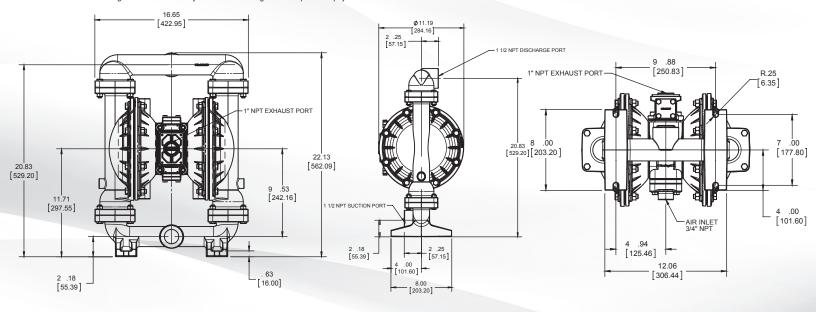






## S15 Metallic - NPT

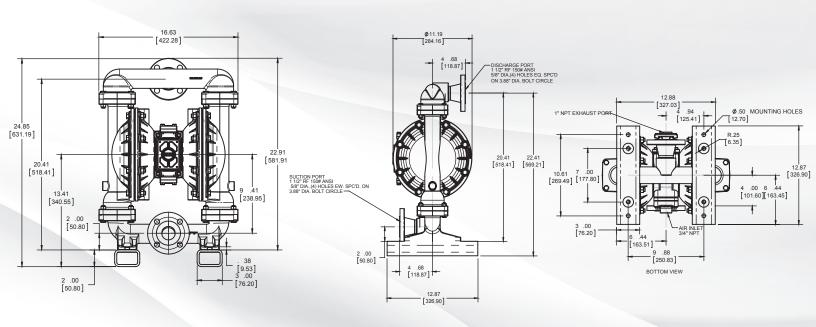
Dimensions in inches (mm dimensions in brackets). Dimensional Tolerance:±1/8" (± 3mm)
The dimensions on this drawing are for reference only. A certified drawing can be requested if physical dimensions are needed.



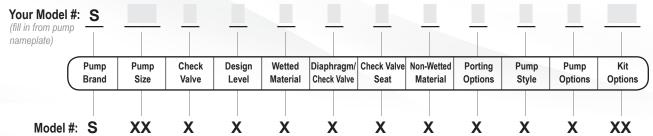
## S15 Metallic - ANSI Flange

Dimensions in inches (mm dimensions in brackets). Dimensional Tolerance:±1/8" (± 3mm)

The dimensions on this drawing are for reference only. A certified drawing can be requested if physical dimensions are needed.







#### **PUMP BRAND**

SANDPIPER®

#### **PUMP SIZE**

15 1 1/2"

#### **CHECK VALVE TYPE**

В Ball

W Weighted Ball

#### **DESIGN LEVEL**

Design Level

#### WETTED MATERIAL

- Aluminum Α Cast Iron
- S Stainless Steel
- Н Alloy C
- Unpainted Aluminum Х

## **DIAPHRAGM/CHECK VALVE MA-**

- Santoprene/Santoprene 1
- 2 PTFE-Santoprene/PTFE
- Nitrile/Nitrile В
- C FKM/PTFE
- EPDM/EPDM

- EPDM/Santoprene
- G PTFE-Neoprene/PTFE
- Santoprene/PTFE M
- N Neoprene/Neoprene
- FKM/FKM
- Z One-Piece Bonded/PTFE

#### **CHECK VALVE SEAT**

- Aluminum
- C Carbon Steel
- S Stainless Steel
- PTFF
- W **UHMW**

#### **NON-WETTED MATERIAL OP-TIONS**

- Painted Aluminum
- Cast Iron
- Painted Aluminum w/PTFE Coated Hardware
- Stainless Steel with
- Stainless Steel Hardware Painted Aluminum with
- Stainless Steel Hardware
- Cast Iron with Stainless Steel Hardware

#### **PORTING OPTIONS**

- **NPT Threads**
- BSP (Tapered) Threads
- R Raised Face 150# Threaded ANSI Flange
- Welded Raised Face 150# ANSI Flange Manifolds

#### PUMP STYLE

Standard

#### **PUMP OPTIONS**

- n None
- Metal Muffler

#### KIT OPTIONS

- 00. None
- P0. 10.30VDC Pulse Output Kit
- Intrinsically-Safe 5.30VDC, 110/120VAC 220/240 VAC Pulse Output Kit
- 110/120 or 220/240VAC Pulse Output Kit
- Solenoid Kit with 24VDC Coil
- E1. Solenoid Kit with 24VDC **Explosion-Proof Coil**

- E2. Solenoid Kit with 24VAC/12VDC Coil
- Solenoid Kit with 12VDC **E3** Explosion-Proof Coil
- Solenoid Kit with 110VAC Coil
- Solenoid Kit with 110VAC **Explosion-Proof Coil**
- Solenoid Kit with 220VAC Coil E6
- Solenoid Kit with 220VAC Explosion-Proof Coil
- Solenoid Kit with 110VAC, 50 Hz Explosion-Proof Coil
- Solenoid Kit with 230VAC, 50 Hz Explosion-Proof Coil
- Stroke Indicator Pins SP
- Solenoid Kit with 12 VDC ATEX Compliant Coil
- Solenoid Kit with 24 VDC ATEX Compliant Coil
- Solenoid Kit with 110/120 VAC 50/60 Hz ATEX Compliant Coil
- Solenoid Kit with 220/240 VAC 50/60 Hz ATEX Compliant Coil

## **MATERIALS**

Material Profile:	Operating Temperatures:	
CAUTION! Operating temperature limitations are as follows:	Max.	Min.
<b>CONDUCTIVE ACETAL:</b> Tough, impact resistant, ductile. Good abrasion resistance and low friction surface. Generally inert, with good chemical resistance except for strong acids and oxidizing agents.	190°F 88°C	-20°F -29°C
<b>EPDM:</b> Shows very good water and chemical resistance. Has poor resistance to oils and solvents, but is fair in ketones and alcohols.	280°F 138°C	-40°F -40°C
FKM (FLUOROCARBON): Shows good resistance to a wide range of oils and solvents; especially all aliphatic, aromatic and halogenated hydrocarbons, acids, animal and vegetable oils. Hot water or hot aqueous solutions (over 70°F(21°C)) will attack FKM.	350°F 177°C	-40°F -40°C
HYTREL®: Good on acids, bases, amines and glycols at room temperatures only.	220°F 104°C	-20°F -29°C
<b>NEOPRENE:</b> All purpose. Resistance to vegetable oils. Generally not affected by moderate chemicals, fats, greases and many oils and solvents. Generally attacked by strong oxidizing acids, ketones, esters and nitro hydrocarbons and chlorinated aromatic hydrocarbons.	200°F 93°C	-10°F -23°C
<b>NITRILE:</b> General purpose, oil-resistant. Shows good solvent, oil, water and hydraulic fluid resistance. Should not be used with highly polar solvents like acetone and MEK, ozone, chlorinated hydrocarbons and nitro hydrocarbons.	190°F 88°C	-10°F -23°C
NYLON: 6/6 High strength and toughness over a wide temperature range. Moderate to good resistance to fuels, oils and chemicals.	180°F 82°C	32°F 0°C

POLYPROPYLENE: A thermoplastic polymer. Moderate tensile and flex strength. Resists stong acids and alkali. Attacked by chlorine, fuming nitric acid and other strong oxidizing agents.	180°F 82°C	32°F 0°C
PVDF: (Polyvinylidene Fluoride) A durable fluoroplastic with excellent chemical resistance. Excellent for UV applications. High tensile strength and impact resistance.	250°F 121°C	0°F -18°C
SANTOPRENE®: Injection molded thermoplastic elastomer with no fabric layer. Long mechanical flex life. Excellent abrasion resistance.	275°F 135°C	-40°F -40°C
UHMW PE: A thermoplastic that is highly resistant to a broad range of chemicals. Exhibits outstanding abrasion and impact resistance, along with environmental stress-cracking resistance.	180°F 82°C	-35°F -37°C
URETHANE: Shows good resistance to abrasives. Has poor resistance to most solvents and oils.	150°F 66°C	32°F 0°C
VIRGIN PTFE: (PFA/TFE) Chemically inert, virtually impervious. Very few chemicals are known to chemically react with PTFE; molten alkali metals, turbulent liquid or gaseous fluorine and a few fluoro-chemicals such as chlorine trifluoride or oxygen difluoride which readily liberate free fluorine at elevated temperatures.	220°F 104°C	-35°F -37°C

Maximum and Minimum Temperatures are the limits for which these materials can be operated. Temperatures coupled with pressure affect the longevity of diaphragm pump components. Maximum life should not be expected at the extreme limits of the temperature ranges.

#### **Metals:**

ALLOY C: Equal to ASTM494 CW-12M-1 specification for nickel and nickel alloy.

STAINLESS STEEL: Equal to or exceeding ASTM specification A743 CF-8M for corrosion resistant iron chromium, iron chromium nickel and nickel based alloy castings for general applications. Commonly referred to as 316 Stainless Steel in the pump industry.

For specific applications, always consult the Chemical Resistance Chart.



NOTE: See service manual for ATEX details.



Warren Rupp, Inc. • A Unit of IDEX Corporation 800 N. Main St., Mansfield, Ohio 44902 USA Telephone 419.524.8388 • Fax 419.522.7867

## S20 METALLIC PUMP TECHNICAL DATA SHEET

### **SERIES**

#### STANDARD DUTY BALL VALVE PUMPS

Offering the widest range of performance and application capabilities

### PERFORMANCE

#### **SUCTION / DISCHARGE PORT SIZE**

- 2" NPT (internal)
- 2" BSP Tapered (internal)
- · 2" ANSI 150# Raised Face Flanged

#### **CAPACITY**

• 0 to 200 gallons per minute (0 to 758 LPM)

#### **AIR DISTRIBUTION VALVE**

· No-lube, no-stall design

#### **SOLIDS-HANDLING**

Up to .25 in. (6mm)

#### **HEADS UP TO**

 125 psi or 289 ft. of water (8.6 Kg/cm2 or 86 meters)

#### **MAXIMUM OPERATING PRESSURE**

125 psi (8.6 bar)

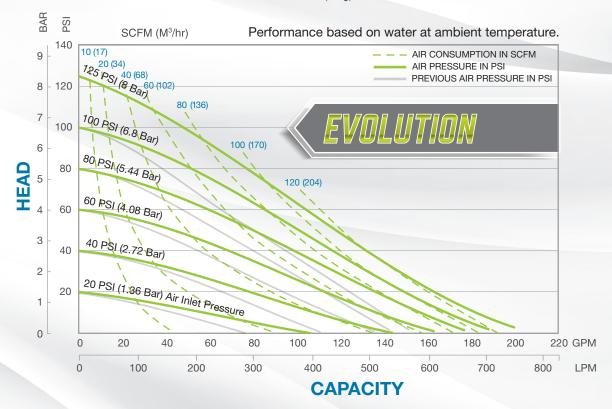
#### **DISPLACEMENT/STROKE**

.46 Gallon / 1.7 liter

#### **WEIGHTS**

- Aluminum 69 lbs. (31kg)
- Cast Iron 129 lbs. (59kg)
- Stainless Steel 114 lbs. (52kg)







#### **5 YEAR LIMITED PRODUCT WARRANTY**

5 Year Guarantee for defects in material or workmanship. See sandpiperpump.com/content/warranty-certifications for complete warranty, including terms and conditions, limitations and exclusions.



#### **USE ONLY GENUINE SANDPIPER PARTS**

All certification, standards, guarantees & warranties originally supplied with this pump will be invalidated by the use of service parts not identified as "Genuine SANDPIPER Parts.

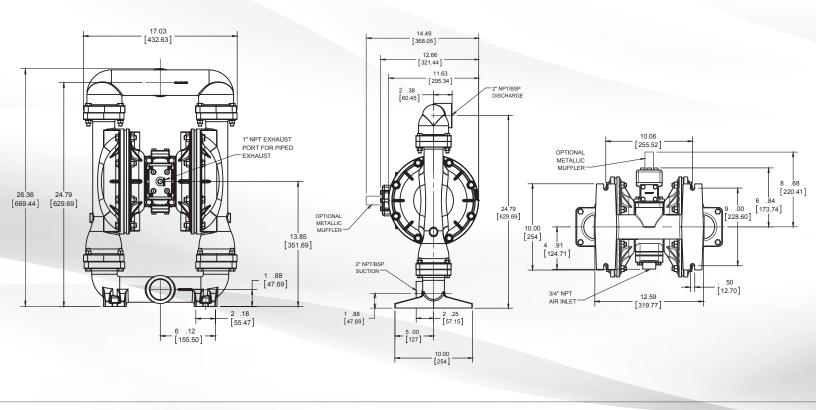


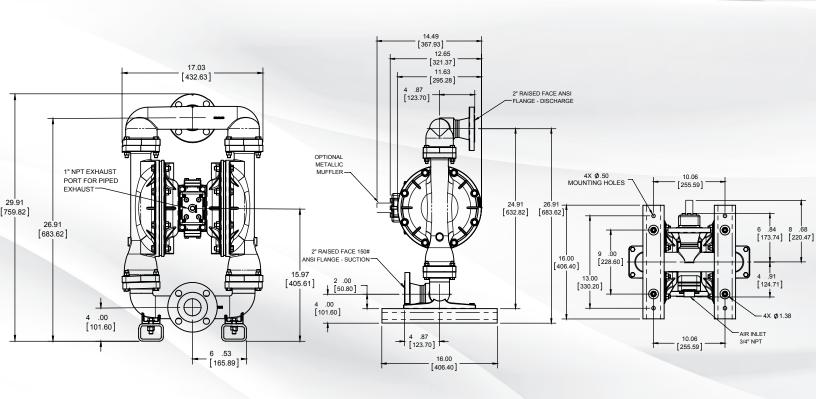




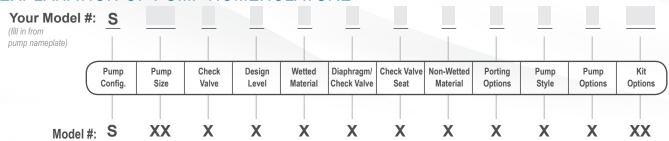












#### **PUMP BRAND**

SANDPIPER®

#### **PUMP SIZE**

20 2"

#### **CHECK VALVE TYPE**

В Ball

Weighted W

#### **DESIGN LEVEL**

Design Level

#### WETTED MATERIAL

Aluminum

Cast Iron

S Stainless Steel

н Alloy C

Unpainted Aluminum

## **DIAPHRAGM/CHECK VALVE MA-**

Santoprene/Santoprene 1

2 PTFE-Santoprene/PTFE

Nitrile/Nitrile В

C FKM/PTFE

EPDM/EPDM

#### ı EPDM/Santoprene

G PTFE-Neoprene/PTFE

Santoprene/PTFE

Neoprene/Neoprene

One-Piece Bonded/PTFE

#### **CHECK VALVE SEAT**

Aluminum

Nitrile В

Carbon Steel C

Е **EPDM** 

N Neoprene

Stainless Steel PTFE Т

FKM

**UHMW** Polyethylene

#### NON-WETTED MATERIAL OP-**TIONS**

Painted Aluminum

Cast Iron

Painted Aluminum w/PTFE

Coated Hardware

Stainless Steel with Stainless Steel Hardware

Painted Aluminum with

Stainless Steel Hardware

Z Cast Iron with Stainless Steel Hardware

#### **PORTING OPTIONS**

Ν NPT Threads

BSP (Tapered) Threads

Raised Face 150# Threaded ANSI Flange

Welded Raised Face #150 ANSI

Flanged Manifolds

#### **PUMP STYLE**

Standard

#### **PUMP OPTIONS**

n None

Metal Muffler

#### **KIT OPTIONS**

00. None

10.30VDC Pulse Output Kit

P1. Intrinsically-Safe 5.30VDC, 110/120VAC 220/240 VAC Pulse Output Kit

110/120 or 220/240VAC Pulse Output Kit

Solenoid Kit with 24VDC Coil E1. Solenoid Kit with 24VDC

Explosion-Proof Coil

E2. Solenoid Kit with 24VAC/12VDC Coil

Solenoid Kit with 12VDC Explosion-Proof Coil

Solenoid Kit with 110VAC Coil

#### **KIT OPTIONS (CONTINUED)**

Solenoid Kit with 110VAC Explosion-Proof Coil

Solenoid Kit with 220VAC Coil E6.

Solenoid Kit with 220VAC Explosion-Proof Coil

Solenoid Kit with 110VAC, 50 Hz

Explosion-Proof Coil

Solenoid Kit with 230VAC, 50 Hz Explosion-Proof Coil

Stroke Indicator Pins

Solenoid Kit with 12 VDC ATEX Compliant Coil

Solenoid Kit with 24 VDC ATEX Compliant Coil

Solenoid Kit with 110/120 VAC 50/60 Hz ATEX Compliant Coil

A4. Solenoid Kit with 220/240 VAC 50/60 Hz ATEX Compliant Coil

## **MATERIALS**

Material Profile:		rating ratures:
CAUTION! Operating temperature limitations are as follows:	Max.	Min.
<b>CONDUCTIVE ACETAL:</b> Tough, impact resistant, ductile. Good abrasion resistance and low friction surface. Generally inert, with good chemical resistance except for strong acids and oxidizing agents.	190°F 88°C	-20°F -29°C
<b>EPDM:</b> Shows very good water and chemical resistance. Has poor resistance to oils and solvents, but is fair in ketones and alcohols.	280°F 138°C	-40°F -40°C
FKM (FLUOROCARBON): Shows good resistance to a wide range of oils and solvents; especially all aliphatic, aromatic and halogenated hydrocarbons, acids, animal and vegetable oils. Hot water or hot aqueous solutions (over 70°F(21°C)) will attack FKM.	350°F 177°C	-40°F -40°C
HYTREL®: Good on acids, bases, amines and glycols at room temperatures only.	220°F 104°C	-20°F -29°C
<b>NEOPRENE:</b> All purpose. Resistance to vegetable oils. Generally not affected by moderate chemicals, fats, greases and many oils and solvents. Generally attacked by strong oxidizing acids, ketones, esters and nitro hydrocarbons and chlorinated aromatic hydrocarbons.	200°F 93°C	-10°F -23°C
NITRILE: General purpose, oil-resistant. Shows good solvent, oil, water and hydraulic fluid resistance. Should not be used with highly polar solvents like acetone and MEK, ozone, chlorinated hydrocarbons and nitro hydrocarbons.	190°F 88°C	-10°F -23°C
NYLON: 6/6 High strength and toughness over a wide temperature range. Moderate to good resistance to fuels, oils and	180°F 82°C	32°F 0°C

POLYPROPYLENE: A thermoplastic polymer. Moderate tensile and flex strength. Resists stong acids and alkali. Attacked by chlorine, fuming nitric acid and other strong oxidizing agents.	180°F 82°C	32°F 0°C
<b>PVDF:</b> (Polyvinylidene Fluoride) A durable fluoroplastic with excellent chemical resistance. Excellent for UV applications. High tensile strength and impact resistance.	250°F 121°C	0°F -18°C
<b>SANTOPRENE®:</b> Injection molded thermoplastic elastomer with no fabric layer. Long mechanical flex life. Excellent abrasion resistance.	275°F 135°C	-40°F -40°C
<b>UHMW PE:</b> A thermoplastic that is highly resistant to a broad range of chemicals. Exhibits outstanding abrasion and impact resistance, along with environmental stress-cracking resistance.	180°F 82°C	-35°F -37°C
<b>URETHANE:</b> Shows good resistance to abrasives. Has poor resistance to most solvents and oils.	150°F 66°C	32°F 0°C
VIRGIN PTFE: (PFA/TFE) Chemically inert, virtually impervious.  Very few chemicals are known to chemically react with PTFE; molten alkali metals, turbulent liquid or gaseous fluorine and a few fluoro-chemicals such as chlorine trifluoride or oxygen difluoride which readily liberate free fluorine at elevated temperatures.	220°F 104°C	-35°F -37°C

Maximum and Minimum Temperatures are the limits for which these materials can be operated. Temperatures coupled with pressure affect the longevity of diaphragm pump components. Maximum life should not be expected at the extreme limits of the temperature ranges

#### **Metals:**

ALLOY C: Equal to ASTM494 CW-12M-1 specification for nickel and nickel alloy.

STAINLESS STEEL: Equal to or exceeding ASTM specification A743 CF-8M for corrosion resistant iron chromium, iron chromium nickel and nickel based alloy castings for general applications. Commonly referred to as 316 Stainless Steel in the pump industry.

For specific applications, always consult the Chemical Resistance Chart.







chemicals

## S30 METALLIC PUMP TECHNICAL DATA SHEET

### **SERIES**

#### STANDARD DUTY BALL VALVE PUMPS

Offering the widest range of performance and application capabilities

### PERFORMANCE

#### **SUCTION / DISCHARGE PORT SIZE**

- · 3" NPT or 3" BSP Tapered
- 3" ANSI Flange or 3" DIN Flange

#### **CAPACITY**

· 0 to 285 gallons per minute (0 to 1,078 LPM)

#### AIR DISTRIBUTION VALVE

No-lube, no-stall design

#### **SOLIDS-HANDLING**

• Up to .38 in. (9.65mm)

#### **HEADS UP TO**

 125 psi or 289 ft. of water (8.6 Kg/cm2 or 86 meters)

#### **MAXIMUM OPERATING PRESSURE**

• 125 psi (8.6 bar)

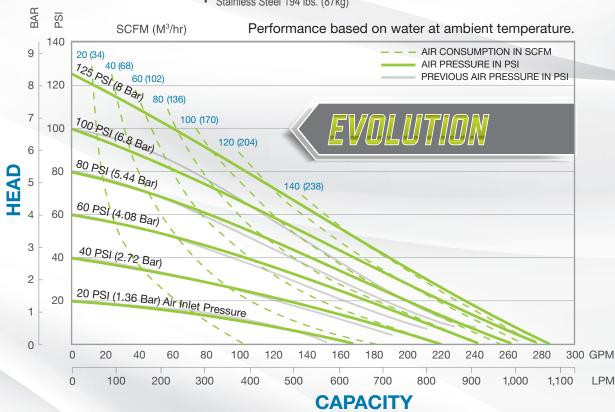
#### **DISPLACEMENT/STROKE**

· 1.00 Gallon / 3.79 liter

#### **WEIGHTS**

- Aluminum 116 lbs. (53kg)
- Cast Iron 215 lbs. (98kg)
- Stainless Steel 194 lbs. (87kg)







#### **5 YEAR LIMITED PRODUCT WARRANTY**

5 Year Guarantee for defects in material or workmanship. See sandpiperpump.com/content/warranty-certifications for complete warranty, including terms and conditions, limitations and exclusions.



#### **USE ONLY GENUINE SANDPIPER PARTS**

All certification, standards, guarantees & warranties originally supplied with this pump will be invalidated by the use of service parts not identified as "Genuine SANDPIPER Parts.





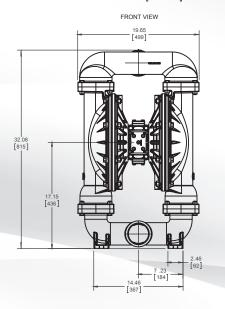


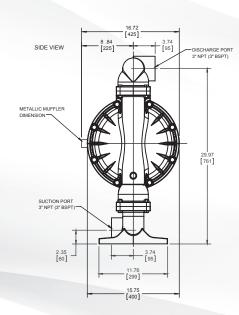


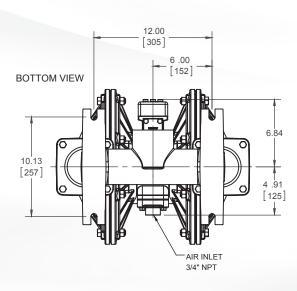




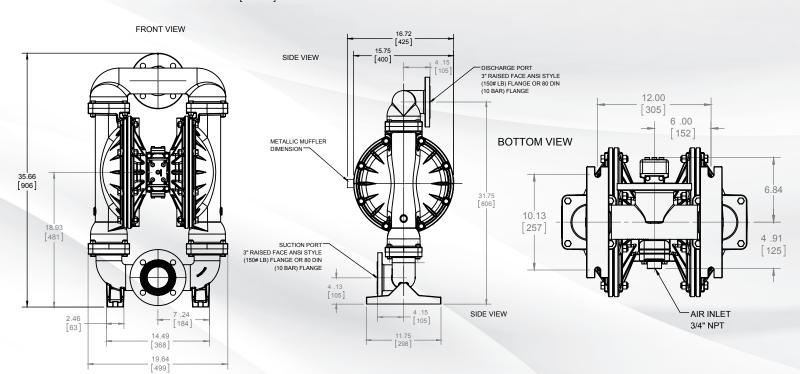
# **S30 Metallic, Threaded Ports** Dimensional Tolerance:±1/8" [±3mm]







# **S30 Metallic, Flanged Ports**Dimensions in Inches. Dimensional Tolerance:±1/8" [±3mm]





Your Model #: S

(fill in from pump nameplate) Wetted Check Valve Non-Wetted Pump Pump Check Design Diaphragm/ Porting Pump Pump Kit Config. Size Valve Level Material Check Valve Seat Material Options Style Options Options XX X X X X X XX X X X X S Model #:

#### **PUMP BRAND**

SANDPIPER®

#### **PUMP SIZE**

**30** 3"

#### **CHECK VALVE TYPE**

В Ball

#### **DESIGN LEVEL**

Design Level

#### **WETTED MATERIAL**

- Aluminum
- Cast Iron
- S Stainless Steel
- н Alloy C
- Х **Unpainted Aluminum**

#### **DIAPHRAGM/CHECK VALVE MATERIALS**

- Santoprene/Santoprene 1
- 2 PTFE-Santoprene/PTFE
- В Nitrile/Nitrile
- С FKM/PTFE
- Е EPDM/EPDM
- EPDM/Santoprene
- PTFE-Neoprene/PTFE

#### Santoprene/PTFE

Neoprene/Neoprene

#### **CHECK VALVE SEAT**

- Aluminum
- В Nitrile
- C Carbon Steel
- **EPDM**
- Neoprene
- Stainless Steel S
- PTFE
- FKM
- W **UHMW** Polyethylene

#### **NON-WETTED MATERIAL OPTIONS**

- Painted Aluminum
- Cast Iron
- Painted Aluminum w/PTFE Coated Hardware
- Stainless Steel with Stainless Steel Hardware
- Painted Aluminum with Stainless Steel Hardware
- Cast Iron with Stainless Steel Hardware

#### **PORTING OPTIONS**

- 150# Raised Face 3" ANSI Flange (Integral Manifold)
- 80 DIN Flange (Integral Manifold)
- NPT Threads N
- В BSP (Tapered) Threads

#### **PUMP STYLE**

S Standard

#### **PUMP OPTIONS** None

- **KIT OPTIONS**
- Metal Muffler
- None
- 10.30VDC Pulse Output Kit P0.
- Intrinsically-Safe 5.30VDC, 110/120VAC 220/240 VAC Pulse Output Kit
- 110/120 or 220/240VAC Pulse Output Kit
- Solenoid Kit with 24VDC Coil E0.
- Solenoid Kit with 24VDC Explosion-Proof Coil
- Solenoid Kit with 24VAC/12VDC Coil
- E3. Solenoid Kit with 12VDC Explosion-Proof Coil

E4. Solenoid Kit with 110VAC Coil

#### **KIT OPTIONS (CONTINUED)**

- Solenoid Kit with 110VAC Explosion-Proof Coil
- Solenoid Kit with 220VAC Coil
- Solenoid Kit with 220VAC E7. Explosion-Proof Coil
- Solenoid Kit with 110VAC, 50 Hz Explosion-Proof Coil
- Solenoid Kit with 230VAC, 50 Hz Explosion-Proof Coil
- Stroke Indicator Pins
- A1. Solenoid Kit with 12 VDC ATEX Compliant Coil
- A2. Solenoid Kit with 24 VDC ATEX Compliant Coil
- A3. Solenoid Kit with 110/120 VAC 50/60 Hz ATEX Compliant Coil
- A4. Solenoid Kit with 220/240 VAC 50/60 Hz ATEX Compliant Coil

## **MATERIALS**

	Material Profile:	Operating Temperatures:	
	CAUTION! Operating temperature limitations are as follows:	Max.	Min.
	<b>CONDUCTIVE ACETAL:</b> Tough, impact resistant, ductile. Good abrasion resistance and low friction surface. Generally inert, with good chemical resistance except for strong acids and oxidizing agents.	190°F 88°C	-20°F -29°C
	<b>EPDM:</b> Shows very good water and chemical resistance. Has poor resistance to oils and solvents, but is fair in ketones and alcohols.	280°F 138°C	-40°F -40°C
	FKM (FLUOROCARBON): Shows good resistance to a wide range of oils and solvents; especially all aliphatic, aromatic and halogenated hydrocarbons, acids, animal and vegetable oils. Hot water or hot aqueous solutions (over 70°F(21°C)) will attack FKM.	350°F 177°C	-40°F -40°C
	HYTREL®: Good on acids, bases, amines and glycols at room temperatures only.	220°F 104°C	-20°F -29°C
	<b>NEOPRENE:</b> All purpose. Resistance to vegetable oils. Generally not affected by moderate chemicals, fats, greases and many oils and solvents. Generally attacked by strong oxidizing acids, ketones, esters and nitro hydrocarbons and chlorinated aromatic hydrocarbons.	200°F 93°C	-10°F -23°C
	<b>NITRILE:</b> General purpose, oil-resistant. Shows good solvent, oil, water and hydraulic fluid resistance. Should not be used with highly polar solvents like acetone and MEK, ozone, chlorinated hydrocarbons and nitro hydrocarbons.	190°F 88°C	-10°F -23°C
	NYLON: 6/6 High strength and toughness over a wide temperature range. Moderate to good resistance to fuels, oils and chemicals.	180°F 82°C	32°F 0°C

POLYPROPYLENE: A thermoplastic polymer. Moderate tensile and flex strength. Resists stong acids and alkali. Attacked by chlorine, fuming nitric acid and other strong oxidizing agents.	180°F 82°C	32°F 0°C
<b>PVDF:</b> (Polyvinylidene Fluoride) A durable fluoroplastic with excellent chemical resistance. Excellent for UV applications. High tensile strength and impact resistance.	250°F 121°C	0°F -18°C
<b>SANTOPRENE®:</b> Injection molded thermoplastic elastomer with no fabric layer. Long mechanical flex life. Excellent abrasion resistance.	275°F 135°C	-40°F -40°C
<b>UHMW PE:</b> A thermoplastic that is highly resistant to a broad range of chemicals. Exhibits outstanding abrasion and impact resistance, along with environmental stress-cracking resistance.	180°F 82°C	-35°F -37°C
URETHANE: Shows good resistance to abrasives. Has poor resistance to most solvents and oils.	150°F 66°C	32°F 0°C
VIRGIN PTFE: (PFA/TFE) Chemically inert, virtually impervious.  Very few chemicals are known to chemically react with PTFE; molten alkali metals, turbulent liquid or gaseous fluorine and a few fluoro-chemicals such as chlorine trifluoride or oxygen difluoride which readily liberate free fluorine at elevated temperatures.	220°F 104°C	-35°F -37°C

Maximum and Minimum Temperatures are the limits for which these materials can be operated. Temperatures coupled with pressure affect the longevity of diaphragm pump components. Maximum life should not be expected at the extreme limits of the temperature ranges

#### **Metals:**

ALLOY C: Equal to ASTM494 CW-12M-1 specification for nickel and nickel alloy.

STAINLESS STEEL: Equal to or exceeding ASTM specification A743 CF-8M for corrosion resistant iron chromium, iron chromium nickel and nickel based alloy castings for general applications. Commonly referred to as 316 Stainless Steel in the pump industry.

For specific applications, always consult the Chemical Resistance Chart.



NOTE: See service manual for ATEX details.



Warren Rupp, Inc. • A Unit of IDEX Corporation 800 N. Main St., Mansfield, Ohio 44902 USA Telephone 419.524.8388 • Fax 419.522.7867