S1F METALLIC PUMP TECHNICAL DATA SHEET

SERIES

STANDARD DUTY BALL VALVE PUMPS

Offering the widest range of performance and application capabilities

PERFORMANCE

SUCTION / DISCHARGE PORT SIZE

- 1" NPT (internal)
- 1" BSP Tapered (internal)
- 1" ANSI 150# Raised Face Flanges

CAPACITY

• 0 to 45 gallons per minute (0 to 170 LPM)

AIR DISTRIBUTION VALVE

· No-lube, no-stall design

SOLIDS-HANDLING

• Up to .25 in. (6mm)

HEADS UP TO

 125 psi or 289 ft. of water (8.6 Kg/cm2 or 86 meters)

MAXIMUM OPERATING PRESSURE

• 125 psi (8.6 bar)

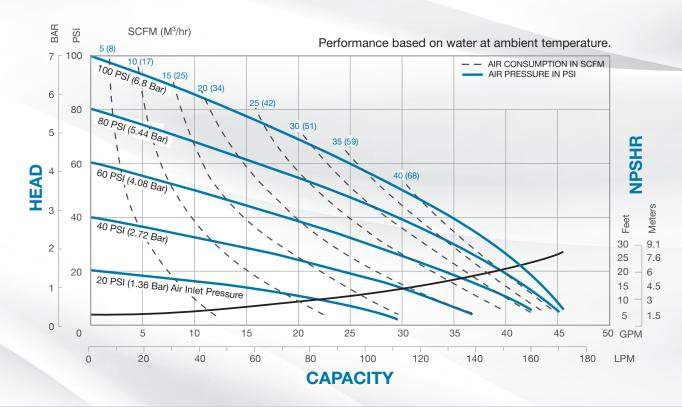
DISPLACEMENT/STROKE

.11 Gallon / .42 liter

WEIGHTS

- Aluminum 28 lbs. (13kg)
- Cast Iron 46 lbs. (21kg)
- Stainless Steel 43 lbs. (20kg)







5 YEAR LIMITED PRODUCT WARRANTY

5 Year Guarantee for defects in material or workmanship. See sandpiperpump.com/content/warranty-certifications for complete warranty, including terms and conditions, limitations and exclusions.



USE ONLY GENUINE SANDPIPER PARTS

All certification, standards, guarantees & warranties originally supplied with this pump will be invalidated by the use of service parts not identified as "Genuine SANDPIPER Parts."











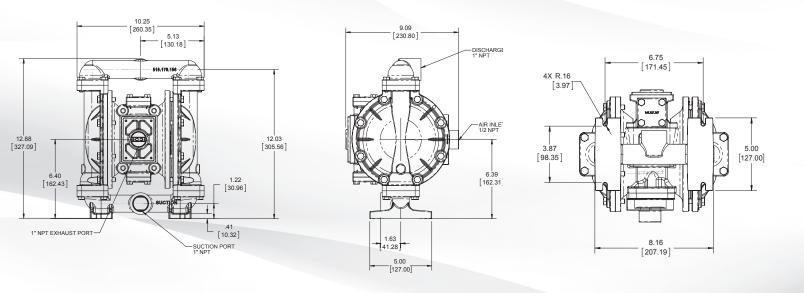


DIMENSIONS

S1F Metallic - NPT

Dimensions in inches (mm dimensions in brackets). Dimensional Tolerance:±1/8" (± 3mm)

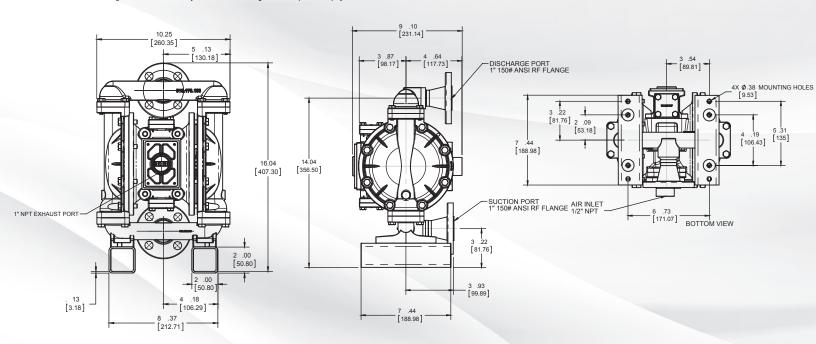
The dimensions on this drawing are for reference only. A certified drawing can be requested if physical dimensions are needed.



S1F Metallic - ANSI Flange

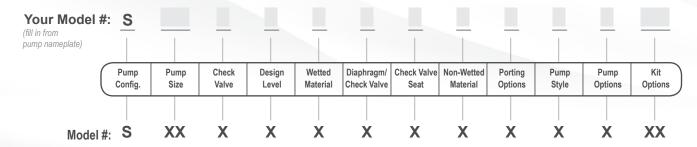
Dimensions in inches (mm dimensions in brackets). Dimensional Tolerance:±1/8" (± 3mm)

The dimensions on this drawing are for reference only. A certified drawing can be requested if physical dimensions are needed.





EXPLANATION OF PUMP NOMENCLATURE



PUMP BRAND S SANDPIPER®

PUMP SIZE

CHECK VALVE TYPE

DESIGN LEVEL 1 Design Level

WETTED MATERIAL

Aluminum

Stainless Steel Alloy C

Unpainted Aluminum

DIAPHRAGM/CHECK VALVE MATERIALS

Santoprene/Santoprene PTFE-Santoprene/PTFE Nitrile/Nitrile

В

FKM/PTFE EPDM/Santoprene

PTFE-Neoprene/PTFE
Hytrel/Hytrel
Neoprene/Neoprene
One-Piece Bonded/PTFE

W

Painted Aluminum Cast Iron
Painted Aluminum with

NON-WETTED MATERIAL OPTIONS

CHECK VALVE SEAT Aluminum Carbon Steel Stainless Steel PTFE

UHMW

Stainless Steel Hardware Cast Iron with Stainless Steel Hardware

PORTING OPTIONS

B R

NING OPTIONS
NPT Threads
BSP (Tapered) Threads
Raised Face 150#
Threaded ANSI Flange
Welded Raised Face #150 ANSI Flanged Mani-W folds

PUMP STYLE S Standard

PUMP OPTIONS

None Metal Muffler 0

KIT OPTIONS None

10.30VDC Pulse Output Kit Intrinsically-Safe 5.30VDC, 110/120VAC 220/240 VAC Pulse Output Kit 110/120 or 220/240VAC

Pulse Output Kit
E0. Solenoid Kit with 24VDC Coil
E1. Solenoid Kit with 24VDC Coil
E2. Solenoid Kit with 24VDC Coil
E3. Solenoid Kit with 24VDC Coil
E3. Solenoid Kit with 24VAC/12VDC Coil
E3. Solenoid Kit with 12VDC
Explosion-Proof Coil
E4. Solenoid Kit with 110VAC Coil
E5. Solenoid Kit with 110VAC
Explosion-Proof Coil
E6. Solenoid Kit with 220VAC
Explosion-Proof Coil
E7. Solenoid Kit with 220VAC
Explosion-Proof Coil
E8. Solenoid Kit with 110VAC, 50 Hz
Explosion-Proof Coil
E9. Solenoid Kit with 230VAC, 50 Hz
Explosion-Proof Coil

E9. Solenoid Kit with 230VAC, 50 Hz Explosion-Proof Coil SP. Stroke Indicate: 5

Explosion-Proof Coil
SP. Stroke Indicator Pins
A1. Solenoid Kit with 12 VDC
ATEX Compliant Coil
A2. Solenoid Kit with 24 VDC
ATEX Compliant Coil
A3. Solenoid Kit with 110/120 VAC
50/60 Hz ATEX Compliant Coil
A4. Solenoid Kit with 220/240 VAC
50/60 Hz ATEX Compliant Coil

MATERIALS

Material Profile:	Operating Temperatures:	
CAUTION! Operating temperature limitations are as follows:	Max.	Min.
CONDUCTIVE ACETAL: Tough, impact resistant, ductile. Good abrasion resistance and low friction surface. Generally inert, with good chemical resistance except for strong acids and oxidizing agents.	190°F 88°C	-20°F -29°C
EPDM: Shows very good water and chemical resistance. Has poor resistance to oils and solvents, but is fair in ketones and alcohols.	280°F 138°C	-40°F -40°C
FKM (FLUOROCARBON): Shows good resistance to a wide range of oils and solvents; especially all aliphatic, aromatic and halogenated hydrocarbons, acids, animal and vegetable oils. Hot water or hot aqueous solutions (over 70°F(21°C)) will attack FKM.	350°F 177°C	-40°F -40°C
HYTREL®: Good on acids, bases, amines and glycols at room temperatures only.	220°F 104°C	-20°F -29°C
NEOPRENE : All purpose. Resistance to vegetable oils. Generally not affected by moderate chemicals, fats, greases and many oils and solvents. Generally attacked by strong oxidizing acids, ketones, esters and nitro hydrocarbons and chlorinated aromatic hydrocarbons.	200°F 93°C	-10°F -23°C
NITRILE: General purpose, oil-resistant. Shows good solvent, oil, water and hydraulic fluid resistance. Should not be used with highly polar solvents like acetone and MEK, ozone, chlorinated hydrocarbons and nitro hydrocarbons.	190°F 88°C	-10°F -23°C
NYLON: 6/6 High strength and toughness over a wide temperature range. Moderate to good resistance to fuels, oils and chemicals.	180°F 82°C	32°F 0°C

POLYPROPYLENE: A thermoplastic polyme and flex strength. Resists stong acids and all chlorine, fuming nitric acid and other strong of	kali. Attacked by	180°F 82°C	32°F 0°C
PVDF: (Polyvinylidene Fluoride) A durable fluexcellent chemical resistance. Excellent for U High tensile strength and impact resistance.		250°F 121°C	0°F -18°C
SANTOPRENE®: Injection molded thermopla no fabric layer. Long mechanical flex life. Excresistance.		275°F 135°C	-40°F -40°C
UHMW PE: A thermoplastic that is highly res range of chemicals. Exhibits outstanding aboresistance, along with environmental stress-or	asion and impact	180°F 82°C	-35°F -37°C
URETHANE: Shows good resistance to abra resistance to most solvents and oils.	asives. Has poor	150°F 66°C	32°F 0°C
VIRGIN PTFE: (PFA/TFE) Chemically inert, vi Very few chemicals are known to chemically re molten alkali metals, turbulent liquid or gaseou fluoro-chemicals such as chlorine trifluoride or which readily liberate free fluorine at elevated to	eact with PTFE; is fluorine and a few oxygen difluoride	220°F 104°C	-35°F -37°C

Maximum and Minimum Temperatures are the limits for which these materials can be operated. Temperatures coupled with pressure affect the longevity of diaphragm pump components. Maximum life should not be expected at the extreme limits of the temperature ranges.

Metals:

ALLOY C: Equal to ASTM494 CW-12M-1 specification for nickel and nickel alloy.

STAINLESS STEEL: Equal to or exceeding ASTM specification A743 CF-8M for corrosion resistant iron chromium, iron chromium nickel and nickel based alloy castings for general applications. Commonly referred to as 316 Stainless Steel in the pump industry.

