

## NOVADOS H2 Metering Pumps

DIAPHRAGM AND PLUNGER PUMPS

### Versatility

We offer an extensive range of metering pumps for almost every situation where liquids have to be accurately metered or blended together. Our NOVADOS metering pumps comprise diaphragm and plunger pumps, with drives to accommodate single or multi-stream applications using horizontal or vertical configurations.

Nearly all gear sizes in the NOVADOS series can be combined for process and metering pumps to achieve the required flow rate and pressure parameters. Manual or automatic control options for flow rate adjustment are available, with various liquid end materials and complemented by a variety of accessories to suit the process.

These numerous possible combinations and variants enable bespoke solutions to be offered, which suit the characteristics of the metered liquid.

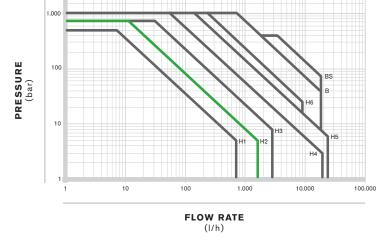


### Technical Data

- Flow rate up to 1810 l/h
- Pressure up to 700 bar

# Installation and Operating Conditions\*

- Hazardous area:
  up to Zone 1 IIC T4 (Zone 22 upon request)
- Ambient temperature range: from -40 °C to +50 °C (special solutions upon request)
- Fluid temperature range: from -40 °C up to +150 °C (special solutions upon request)



\* These are limit values, please state actual conditions with enquiry.

### FLOW RATE TABLE (FOR SINGLE MODULE) 1)

PUMP HEAD TYPE DIAPHRAGM PLUNGEF

Material of displacement body Housing material	PTFE Stainless Steel/Plastic	Stainless Steel Stainless Steel	Ceramic or Stainless Steel Stainless Steel/Plastic
Flow rate at 200 min <sup>-1</sup> I/h	max. operating pressure <sup>2</sup> bar	max. operating pressure <sup>2</sup> bar	max. operating pressure <sup>2</sup> bar
0 2,5	-	-	500
0 7,0	-	-	500
0 10,1	-	700	500
0 18,1	400	500	500
0 28,2	350	-	-
0 40,7	220	160	200
0 72,4	125	-	125
0 113	80	80	80
0 177	50	50	50
0 254	-	35	35
0 290	32	-	-
0 366	-	-	24
0 452	20	-	-
0 499	-	18	18
0 707	12,5	-	12,5
0 887	10	-	10
0 1087	-	-	8
0 1122	8	-	-
0 1307	-	-	7
0 1590	-	-	6
0 1810	5	-	-

<sup>1)</sup> The table shows an excerpt of all possibilities and serves as an initial guideline. Pumps will be sized for the specific requirements.

### General Specification

#### Materials of construction of liquid-wetted parts

- Housing of stainless steel 1.4571 or 1.4462 or plastic PVC or PP
- Diaphragms of PTFE or stainless steel 1.4310
- Plungers of stainless steel or ceramic
- Options: other material options including Super Duplex, Hastelloy and Titanium are available

### Pump gear design

- Worm gear with different reduction ratios
- Splash lubrication
- Stroke length adjustment via eccentric (Z-shape) crankshaft

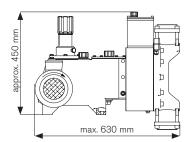
#### Flow rate control

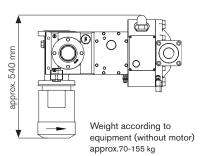
Manual, electric, pneumatic or speed variation

### Drive

- Electric motor with fixed or variable speed
- Other drives on request

We reserve the right to make technical changes without notice.







SPX Flow Technology Norderstedt GmbH - Werkstraße 4 - D-22844 Norderstedt Phone: +49 40 52202-0 Fax: +49 40 52202-444 E-Mail: branluebbe@spx.com

SPX reserves the right to incorporate our latest design and material changes without notice or obligations.

Design features, materials of construction and dimensional data, as described in this bulletin, are provided for your information only and should not be relied upon unless confirmed in writing. Please contact your local sales representative for product availability in your region. For more information visit www.spx.com.

<sup>2)</sup> Max. operating pressure of actual pumps may vary from figures stated. Pumps with housing material plastic are generally limited to max. 10 bar operating pressure.

<sup>•</sup> Flow rates at 100% volumetric efficiency. Please allow for transmission losses • Metering accuracy: as good as  $\pm 0.5\,\%$ 

<sup>•</sup> Selectable stroking speeds (50 Hz): 50, 63, 72, 85, 100, 127, 144, 170, 200 min<sup>-1</sup>. Different stroking speeds for 60 Hz...