

SC Liquid Ring Vacuum Pumps and Compressors



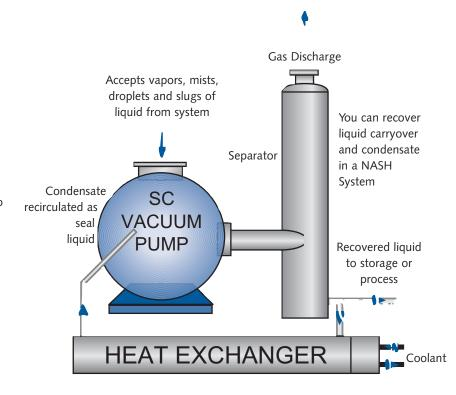
NASH SC Vacuum Pumps & Compressors

When to select a NASH SC Pump

- when the air or gas is wet
- when vapor can be reclaimed
- · when the gas carries solids
- · when gas is corrosive
- · when you need reliability
- · when you want a guarantee

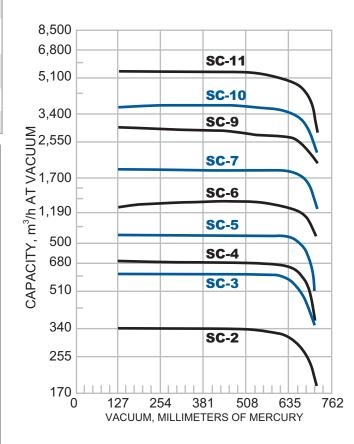
SC Pumps are single stage vacuum pumps ideal for demanding applications in extremely tough conditions. Heavy duty pumps, they are able to service a wide range of applications, which can include dewatering in the paper industry and vacuum filtering in mineral ore processing.



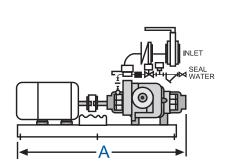


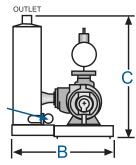
Basic specifications	
Vacuum range	0-27+ in Hg vac/ to 100 mbar abs.
Differential pressure capability	15 psi/ 1 bar
Compressor pressure	15 psig/ 2 bar abs.
Construction material	Ductile iron, Stainless Steel

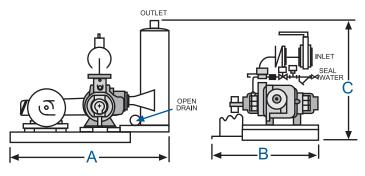
Features	Benefits
High efficiency design	Lower operating costs
One inlet - one discharge	Simplifies piping hookup and saves space
Universal stuffing box	Can choose the appropriate mechanical seal design
Conical design	Better ability to handle water/particulate slugs
Lobe purges	Reduce erosion wear
Variable port design	High efficiency
100% performance tested	Trouble-free start-up and operation
Backed by 2 year warranty and over 100 years of vacuum and compressed gas experience	Peace of mind



World Class Design & Performance







Once-Through Seal, Direct Drive

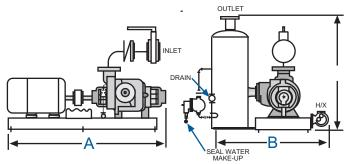
Once-Through Seal, V-Belt Drive

Dimensions in mm					
PUMP	Α	В	C	Inlet	Outlet
SC 2	1372	762	914	76.2	50.8
SC 3	1651	965	1168	101.6	76.2
SC 4	1727	991	1168	101.6	76.2
SC 5	1778	991	1168	101.6	76.2
SC 6	2057	1118	1346	152.4	101.6
SC 7	2413	1372	1981	152.4	152.4
SC 9	3073	1651	2057	203.2	152.4
SC10	3226	1753	2159	203.2	152.4
SC11	4115	2057	2616	254.0	203.2

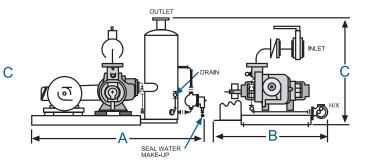
		Dimensi	ons in mm		
PUMP	Α	В	C	Inlet	Outlet
SC 2	1422	889	940	76.2	50.8
SC 3	1778	1067	1194	101.6	76.2
SC 4	1803	1092	1194	101.6	76.2
SC 5	1803	1092	1194	101.6	76.2
SC 6	1930	1270	1397	152.4	101.6
SC 7	2489	1448	2032	152.4	152.4
SC 9	2743	1803	2032	203.2	152.4
SC10	2896	1905	2134	203.2	152.4
SC11	3353	2337	2591	254.0	203.2

These sketches show rough envelope dimensions of standard packages. Nash will supply completely dimensioned drawings that show locations and details of external connections. All packages can be modified to meet the requirements of your application. When the SC-9, SC-10 and SC-11 are used with a recirculated seal, their installations almost always require individual engineering, and are thus not shown in the packages below.

Ductile iron is standard for vacuum pumps SC-2 through SC-7. Stainless steel construction is available as an option. Stainless steel is standard for pumps SC-9, SC-10 and SC-11. They are also available in cast iron and ductile iron.







Recirculated Seal, V-Belt Drive

		Dimensions	in mm		
PUMP	A	В	C	Inlet	Outlet
SC 2	1422	864	711	76.2	50.8
SC 3	1702	1219	1143	101.6	76.2
SC 4	1727	1270	1143	101.6	76.2
SC 5	1778	1270	1143	101.6	76.2
SC 6	2032	1422	1499	152.4	101.6
SC 7	2413	1778	7112	152.4	152.4

Dimensions in mm						
PUMP	A	В	C	Inlet	Outlet	
SC 2	1422	965	762	76.2	50.8	
SC 3	1829	1245	1168	101.6	76.2	
SC 4	1905	1270	1168	101.6	76.2	
SC 5	1905	1270	1168	101.6	76.2	
SC 6	2083	1397	1524	152.4	101.6	
SC 7	2540	1549	1854	152.4	152.4	

All dimensions are approximate



Other NASH Products

TC/TCM

Integral 2 stage liquid ring pumps with improved performance at vacuum levels down to 0.8" HgA (27 mbar) Designed to handle large amounts of liquid carryover without difficulty

Capacity of 100 to 2,240 CFM with vacuum to 0.8" HgA Capacity of 170 to 3,740 m³/h with vacuum to 27 mbar abs



Steam Jet Ejectors

Sizes range from one-inch (25mm) to 78-inch (2 meters) inlets Capacities range from 20 to 20,000 CFM Capacities range from 34 to 34,000 m³/h Multi-stage system pressures as low as 0.001 mm HgA



2BE3/P2620

Large liquid ring vacuum pumps with superior corrosion resistance Top discharge capability which eliminates need for trench Self-recirculating seal water, reducing need for external seal water source

Capacity of 4,000 to 23,000 CFM with vacuum to 24" HgV Capacity of 6,800 to 39,000 m^3/h with vacuum to 200 mbar abs



Vectra

Liquid ring vacuum pumps and compressors

Available in feature rich budget designs (SX, XL or GL)

Designed to handle high back pressure requirements

Capacity of 20 to 4,000 CFM with vacuum to 29+ HgV

Capacity of 34 to 6,796 m³/h with vacuum to 33 mbar abs



Compressors

Wide range of liquid ring compressors designed for many applications. Rugged and reliable, they can handle highly toxic, explosive and corrosive gases

Specifically developed for applications such as flare-gas, Chlorine and Vinyl Chlorine Monomer (VCM) recovery Capacity of 60 to 2,200 SCFM with pressure to 200 PSIG Capacity of 100 to 3,740 m³/h with pressure to 15 bar abs Single and two stage models available



NASH

Div. of Gardner Denver

phone: 1 800 553 NASH + 1 724-239-1500 fax: + 1 724-239-1502

fax: + 1 724-239-1502 nash@gardnerdenver.com www.GDNash.com

